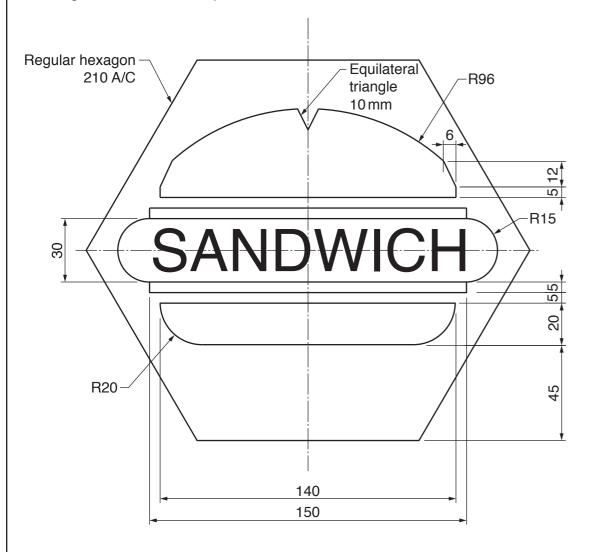
Section A

Answer all questions in this section.

A1 A logo for a sandwich shop is shown below.



Complete the full size logo in the space provided to the right by drawing:

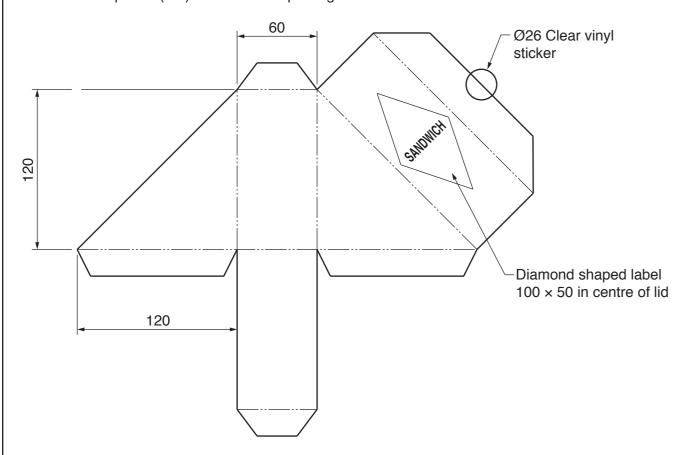
(b) the outer bread bun

(c) the centre fillings

(d) the missing letters of SANDWICH.

[3] [7] [2] [3]

0445/21 © UCLES 2019 **1 hour** DC (PQ) 185410 Oct/Nov 2019 Centre Number Candidate Number **A2** The development (net) of a sandwich package is shown below.



Complete the full size isometric view of the assembled package by drawing:

(a) the outer shape of the assembled package

[3] [2] [1]

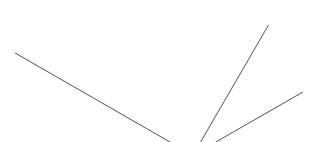
(b) the diamond shaped label

(c) the large closing flap.

A3 Use sketches and notes to show a method of keeping the lid closed without the use of a sticker.

[4]





Full size isometric view of the assembled package

